

Clk	3,C etc.	Operations	1
CIK	Sample A:	Sample B	Sample C
1	N4(*) N5(*), Input X		
2	N2(*).N3(*).N7(+)		
3	N6 (+)	N4(*) N5(*), Input X	
4	N8(+)	N2(*),N3(*),N7(+)	
5		N6(+)	N4(*) N5(*), Input X
6		N8(+)	N2(*),N3(*),N7(+)
7			N6(+)
8			N8(+)

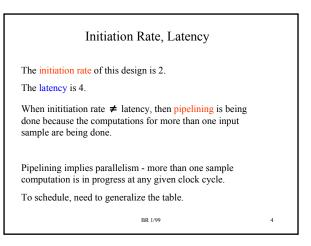
Clk	Operations					
	Sample A:	Sample B	Sample C			
1	N4(*) N5(*), Input X		-			
2	N2(*),N3(*),N7(+)					
3	N6(+)	N4(*) N5(*), Input X				
4	N8(+)	N2(*),N3(*),N7(+)				
5		N6(+)	N4(*) N5(*), Input X			
6		N8(+)	N2(*),N3(*),N7(+)			
7			N6(+)			
8			N8(+)			

Two multiplies per clock, so need two multipliers (A, B). In clock #4, Clock #6 we have two additions, so need need two adders (A, B).

BR 1/99

3

5



	Gene	eralized Schedu	ıle
Clk		Operations	
	Sample J-1:	Sample J	Sample J+1
I-2	N4(*) N5(*), Input X	-	-
I-1	N2(*),N3(*),N7(+)		
I+0	N6(+)	N4(*) N5(*), Input X	
I+1	N8(+)	N2(*),N3(*),N7(+)	
I+2		N6(+)	N4(*) N5(*), Input X
I+3		N8(+)	N2(*),N3(*),N7(+)

Note: The initiation rate must be evenly divisible into the latency in order to generalize the table.

BR 1/99


Schedule Clk I+0 What do we need in Registers at Clock I+0? For Sample J-1: N2, N3, N7 For Sample J: x@3, x@2, x@1 For Sample J+1: No operations. Registers: RA: x@3, RB: x@2, RC: x@1, RD: N2, RE: N3,

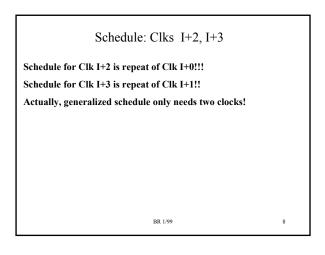
Schedule Clk I+0: Sample J-1: N6(N3+N7) Sample J: Input X	$RF \leftarrow RE + RF$ $RE \leftarrow X$	overwrite N7 value, don't need. overwrite N3 value, don't need
Sample J: N4(x@2*a2)	RG ← RB * a2	add new register RG to hold N4
Sample J: N5(x@3*a3)	RA ← RA * a1	overwrite x@3 value, don't need.

Finished: Added extra Register RG.

RF:N7

BR 1/99





Init Rate		Resources			
	Multipliers	Adders	Registers		
4	2	1	10		
2	2	2	11		

Because Execution units for InitRate = 4 were not fully utilized!

BR 1/99

Execution Unit Utilization table					
Init Rate		Execution U	Jnit Utilization		
	Mult A	Mult B	Add A	Add B	
4	50% (2/4)	50 (2/4)	75% (3/4)	N/A	
2	100% (2/2)	100% (2/2)	100% (2/2)	50% (1/2)	
	*	rs were not fi me in the sch	5	for InitRate = 1 tRate = 4.	2,
		BR	1/99		10

Clk		Operations		
	Sample A:	Sample B	Sample C	Sample D
1	N4(*) N5(*), Input X	_		
2	N2(*),N3(*), N7(+)	N4(*) N5(*), Input X		
3	N6(+)	N2(*),N3(*), N7(+)	N4(*) N5(*), Input X	
4	N8(+)	N6(+)	N2(*),N3(*), N7(+)	N4(*) N5(*), Input X
5		N8(+)	N6(+)	N2(*),N3(*),N7(+)
6			N8(+)	N6(+)
7				N8(+)

BR 1/99

11

9

Resource Comparison Again

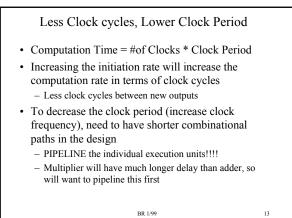
Init Rate		Resourc	es
	Multipliers	Adders	Registers
4	2	1	10
2	2	2	11
1	4	3	??

Latency for all of these designs is 4 clocks.

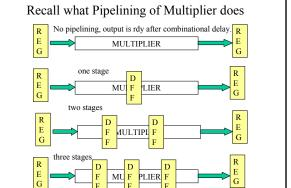
This table clearly illustrates the time versus area tradeoff in Digital Systems.

Will cost you MORE resources to do something in LESS Time!

BR 1/99



BR 1/99

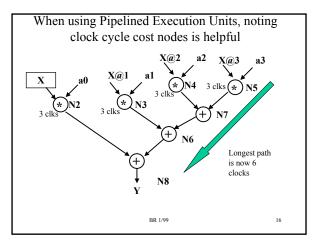


14

	Adder	MultA	MultB	IO
Clk 1	idle	N5	N4	Input X
Clk 2		N3	N2	
Clk 3		(n5 rdy, saved to register)	(n4 rdy, saved to register)	
Clk 4	N7	(n3 rdy, saved to register)	(n2 rdy, saved to register)	
Clk 5	N6			
Clk 6	N8			

BR 1/99

15



Clk		One	rations		
CIK	Sample A:	Sample B	Sample C	Sample D	
1	N4(*) N5(*), Input X	-			
2	N2(*),N3(*)				
2 3		N4(*) N5(*), Input X			Repeating
4	N7(+)	N2(*),N3(*)			clocks
5	N6(+)		N4(*) N5(*), Input X		
6	N8(+)	N7(+)	N2(*),N3(*)		
7		N6(+)		N4(*) N5(*), Input X	
8		N8(+)	N7(+)	N2(*),N3(*)	
9			N6(+)		
10			N8(+)	N7(+)	

Clk		One	rations		
CIK	Sample J-2	Sample J-1	Sample J	Sample J+1	
I-4	N4(*) N5(*), Input X				
I-3	N2(*),N3(*)				
I-2		N4(*) N5(*), Input X			Repeating
I-1	N7(+)	N2(*),N3(*)			clocks
Ι	N6(+)		N4(*) N5(*), Input X		
I+1	N8(+)	N7(+)	N2(*),N3(*)		
I+2		N6(+)		N4(*) N5(*), Input X	
I+3		N8(+)	N7(+)	N2(*),N3(*)	
I+4			N6(+)		
I+5			N8(+)	N7(+)	

Do a soli	ution with	Initiation	Rate = La	tency; 2 n	nult, 2 ad
	Adder A	Adder B	MultA	MultB	IO
Clk I	N6 (j-2)	idle	N5 (j)	N4 (j)	Input X
Clk I+1	N8 (j-2)	N7 (j-1)	N3 (j)	N2(j)	
Clk I+2	N6 (j-1)	idle	N5(j+1)	N4(j+1)	Input X
Clk I+3	N8 (j-1)	N7 (j)	N3(j+1)	N3(j+1)	
Clk I+4	N6 (j)	idle	N5(j+2)	N4(j+2)	Input X
Clk I+5	N8 (j)	N7 (j+1)	N3(j+2)	N3(j+2)	

General schedule is I, I+1. 6 clocks shown to complete one computation. Initiation Rate = 2, Latency = 6. Overlapping computations of three samples.

BR 1/99

19